Book: The Very Hungry Caterpillar

Reinforcing Learning at Home

PwP Top 5 Tips:

- 1. Read 20 minutes every day!
- 2. Practice Aided Language Stimulation for teaching core words on the communication board.
- 8. Look for the weekly special lefter in books, magazines, signs, menus, etc. Make it a game.
- 4. Limit screen time to less than 1 hour per day; exception is video chatting with family. For screen time guidelines and recommendations: https://kidshealth.org/en/parents/screentime-preschool.html
- 5. Sign up for Vroom Tips for Parents: https://www.vroom.org/ to boost brain power!

More YouTube Videos for Family Fun:

https://www.youtube.com/watch?v=_tUBBh4QzTU A song to go along with the story!

https://www.youtube.com/watch?v=ykTROuFGwE0 Are You Hungry song for kids!

https://www.youtube.com/watch?v=7cYgxkhuDmc Another beloved Eric Carle book!

The Very Hungry Caterpillar


Read Aloud on YouTube

Accessing this week's read aloud video using the web link:

https://www.youtube.com/watch?v=75NQK-Sm1YY&t=78s

Or by scanning the QR code here or on the key tag.



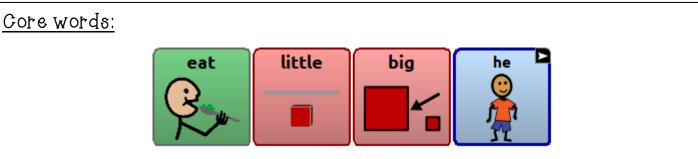


Compliments of FDLRS Parent Services www.fdlrs.org

The Florida Diagnostic and Learning Resources System is funded by the State of Florida, Department of Education, Division of Public Schools, Bureau of Exceptional Education and Student Services, through federal assistance under the Individuals with Disabilities Education Act (IDEA), Part B; IDEA Part B, Preschool; and State General Revenue funds.

Book: The Very Hungry Caterpillar

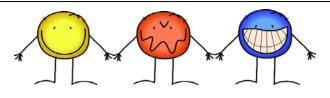
This week, we are learning....



<u>PwP Tip:</u>

As you read the story, point to the core word on the communication board as say each word. This takes practice and learning where the words are located on the communication board. Try your best even if it feels awkward or your child seems to not be interested.

The goal is to provide MANY repetitions and opportunities of saying and pointing (ALS) to core words for your child to learn the meaning between spoken words, symbols, and printed words over the entire school year. It takes MANY repetitions throughout the day at school AND home.



<u>Special Letter:</u>

Hh

<u>PwP Tips:</u>

As you look at the pictures or after you read the story, try this with your child:

- 1. Play "I Spy" and look for the special letter. Write the letters on paper and point to the special letter, say "this is Hh".
- 2. Play with magnetic letters on your fridge. Say "this is Hh" each time you touch the "Hh" as you add or take away letters.


Compliments of FDLRS Parent Services www.fdlrs.org

The Florida Diagnostic and Learning Resources System is funded by the State of Florida, Department of Education, Division of Public Schools, Bureau of Exceptional Education and Student Services, through federal assistance under the Individuals with Disabilities Education Act (IDEA), Part B; IDEA Part B, Preschool; and State General Revenue funds.

Book: The Very Hungry Caterpillar Story Details

Story details are an important part of learning language. By doing these activities, you are teaching your child to:

- 1. Answer who and what questions
- 2. Understand the meaning of first, next, and last
- 3. Sequence the story details
- 4. Describe characters or other story details
- 5. Focus attention on a task for several minutes



Your child's attention may only allow for 1-2 minutes at a time as you work on story details. This is very typical, as children get used to the routine at school and home with reading, their attention span will increase. Just go with what your child tolerates, keep the interactions FUN and interesting with changes in your voice with different characters. They love that!



is in the story? *This includes all the characters.

<u>PwP Tips:</u>

First, look through the pages of the book with your child and say, "who is in the story?" each time you find a character. Wait for a response, then point to the character and say, "_____ is in the story!"

Then, after you read the story, ask your child, "Who is in the story?" Encourage your child to look through the pages and tell/show you the characters. If no response, then go through the book and identify the characters verbally as you point to each. Say, "_____ is in the story."

what

?

happened? *First, Next, Last events

<u>PwP Tips:</u> Remember to point to the core word "what" on the communication board as you talk to your child.

After reading the story, ask "what happened in the story?" Point out the sequence of events and point to *first – next - last* as you tell about each event. Encourage (NOT require) your child to tell you or point to *first – next - last* and/or the picture detailed events.

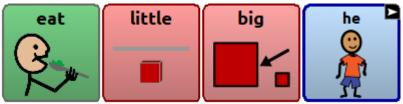
Compliments of FDLRS Parent Services www.fdlrs.org

The Florida Diagnostic and Learning Resources System is funded by the State of Florida, Department of Education, Division of Public Schools, Bureau of Exceptional Education and Student Services, through federal assistance under the Individuals with Disabilities Education Act (IDEA), Part B; IDEA Part B, Preschool; and State General Revenue funds.

Book: The Very Hungry Caterpillar Fun Activities for Home

Art Color the very hungry caterpillar! Say little caterpillar, big butterfly, he eats a lot! http://www.supercoloring.com/coloring-pages/hungry- caterpillar Make a paper chain caterpillar. So cute! Say cut little strips of paper for a big chain. https://www.thesprucecrafts.com/diy-caterpillar-craft- for-kids-4125181	Fine Motor Use a hole punch for this activity! Thread yarn through the holes you punched! Say first we punch little holes, then we can make it big. https://modernpreschool.com/very-hungry-caterpillar- fine-motor-activity/
Play Bingo!	Cooking Activity
https://articulation360.files.wordpress.com/2012/04/vhc-	Use fruit to make a caterpillar made of food!
bingo-11.jpg	https://kitchenfunwithmy8sons.com/the-very-hungry-
Cut a piece of cardboard in a large circle shape	caterpillar-fruit-snack/
and decorate it like the caterpillar's head. Cut a	For a super easy snack, line up green grapes for
small hole at the bottom for the mouth. Use wax	the caterpillar body and a cherry tomato for the
fruit or plastic balls and try to throw them into the	head! Say first add the little green grape to
mouth!	make the little caterpillar, do you want to eat?

How do I use the communication board during home activities?



- 1. Have the communication board in front of you as you begin an activity.
- As you talk, point to the core word on the communication board when you say the core word.
 Example: Core word is *go.* (point to go as you say the word go).
- 3. Each time you say a core word of the week, point to it on the communication board. Your child needs hundreds of opportunities of hearing and seeing the word symbol within the context of learning in order to learn and use that word.

Compliments of FDLRS Parent Services www.fdlrs.org

The Florida Diagnostic and Learning Resources System is funded by the State of Florida, Department of Education, Division of Public Schools, Bureau of Exceptional Education and Student Services, through federal assistance under the Individuals with Disabilities Education Act (IDEA), Part B; IDEA Part B, Preschool; and State General Revenue funds.